

sales@clalighting.co.nz

Tel: +64 9 427 6133 | Fax: +64 9 427 6134




SEKER SERIES

Exterior LED Bollard Lights







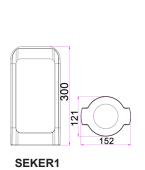



SEKER1 (Bollard Light)

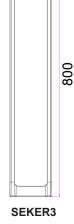
SEKER2 (Bollard Light)

SEKER3 (Bollard Light)

- Exterior LED surface mounted bollard lights
- Input voltage range: 100-240V AC 50/60Hz
- Inbuilt driver output range: 18-42V
- · Housing: powder coated aluminium
- Heatsink & mounting bracket: aluminium
- LED chip: 1pc 7070Power factor: >0.5
- Ambient temperature: -20 to 50°C
- Not for use inground
- Not suitable for dimming
- · Suitable for 2-way switching
- Suitable for use with PIR or Microwave sensors
- · Bollard lights can not be used inground
- To maintain the IP rating please use circular cable in junction
- For parallel and single connection we recommend using an appropriate IP68 connector (CLA Connector: CONN001 & CONN002)







30,000hr







Part No.	Description	Kelvin	Lumenes	Watt	CRI	Dimensions	Mounting Plate	Weight	Вох	Carton QTY
SEKER1	BOLLARD LED Dark Grey Short	3000K	530LM	13w	80	H 300mm	152x121mm	1.3kg	31x17x13cm	1/8
SEKER2	BOLLARD LED Dark Grey med	3000K	530LM	13w	80	H 500mm	152x121mm	1.7kg	51x17x13cm	1/4
SEKER3	BOLLARD LED Dark Grey long	3000K	530LM	13w	80	H 800mm	152x121mm	2.4kg	81x17x13cm	1/4

^{*}These bollards are designed for mounting on a solid surface such as a concrete path or sturdy timber decking

^{*}To avoid disappointment and warranty problems, please ensure the IP rating of the chosen product is relevant for the intended use.

^{*}Must be installed by a licenced electrician (Installation instructions sheet provided in each product box)